Toolkit Contents



Washing Your Hands Poster This easy-to-follow poster can be used to start conversations with children and young people about hand washing and personal hygiene. It can be placed next to a sink to show them the correct procedure for washing their hands.

Brushing Your Teeth Changes to the EYFS Framework, for September 2021, include the need for settings to support good oral health. This teeth cleaning sequencing activity can be used to encourage children to think about cleaning their teeth.

Visual Timetable Support structure, routine and reduce anxiety with this Visual Timetable, designed for use at the front of the classroom to detail a sequence of activities.

Labels

Support independence in the classroom with symbolised Tray Labels that help emergent readers find the resources required for activities.

All About Me Activity

An ideal icebreaker for the start of the new school year. This activity starts discussions and allows children to get to know one another.

How Am I Feeling?

This set of symbol flashcards help give children and young people the words they need to communicate how they are feeling. Use the cards as a poster or laminate the individual cards and attach them to a key-chain or lanyard to create a handy portable visual support.

Managing Emotions

Managing your emotions can be difficult. This chart helps children and young people acknowledge how they are feeling and suggests appropriate ways they can help manage these emotions.



Toolkit Contents



Reward Chart

Getting ready for any new term can be challenging for many children and young people. Setting targets and rewards for achieving them is a great way of motivating and rewarding positive behaviour.

Core Vocab Board

A Core Vocabulary board is a set of highly useful single words that can be used alone or in combination to communicate for a range of purposes on countless topics with a wide variety of communication partners. Use the chart included in this set to communicate with your child about the changes that are due to happen over the coming weeks.

High Frequency Words

High Frequency Words (or Phonics Tricky Words), can be difficult for beginner readers to read as they are yet to come across some of the spellings and graphemes contained in them. This symbolised High Frequency Word mat will help your pupils to achieve the objectives of the DFE Letters and Sounds program.

Medium Frequency Words

Medium Frequency Words (or Phonics Tricky Words), can be difficult for emergent readers to read as they are yet to come across some of the spellings and graphemes contained in them. This symbolised Medium Frequency Word mat will help your pupils to achieve the objectives of the DFE Letters and Sounds program.

Seasons Wheel

This symbol-supported seasons wheel can be used to help children identify which months of the year belong to which season.

Maths Mat

This handy symbol supported Maths Mat features a helpful number square, number-line, common shapes and times tables up to 12.





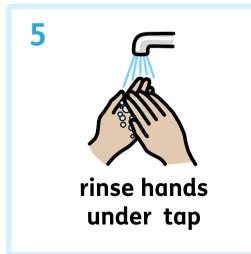


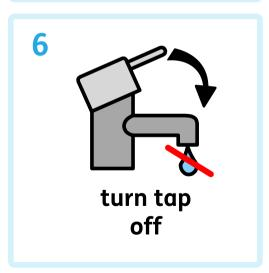





















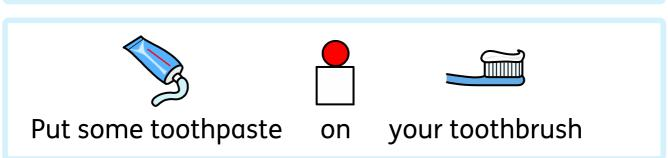






















Screw on the toothpaste





Brush your front teeth





Brush your back teeth







Spit

into


sink








Do not rinse your mouth


Back To School: Visual Timetable Page 1 of 15















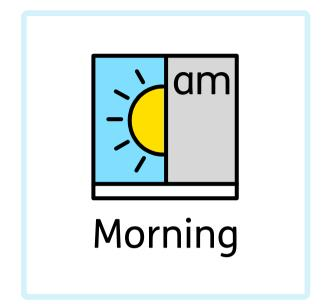





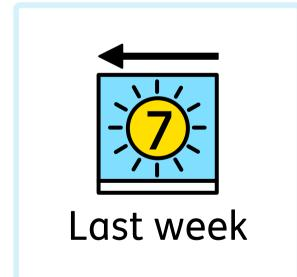
Back To School: Visual Timetable Page 2 of 15









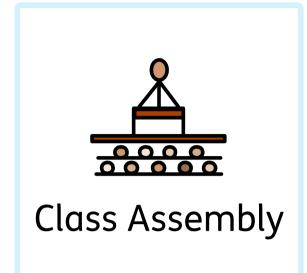










Back To School: Visual Timetable Page 3 of 15


















Back To School: Visual Timetable Page 4 of 15









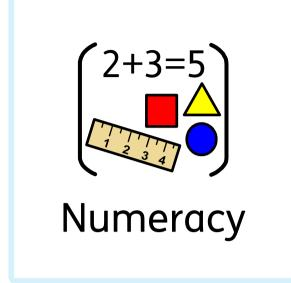











Back To School: Visual Timetable Page 5 of 15
















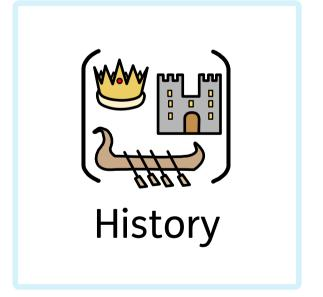


Back To School: Visual Timetable Page 6 of 15

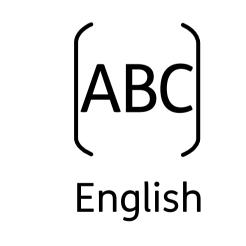








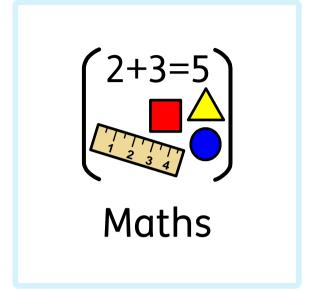









Back To School: Visual Timetable Page 7 of 15
















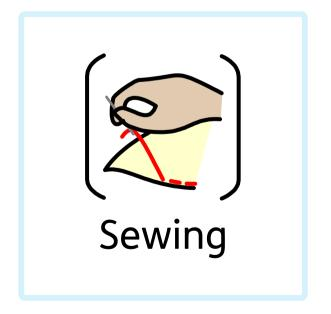


Back To School: Visual Timetable Page 8 of 15



















Back To School: Visual Timetable Page 9 of 15









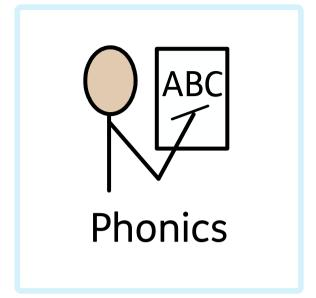




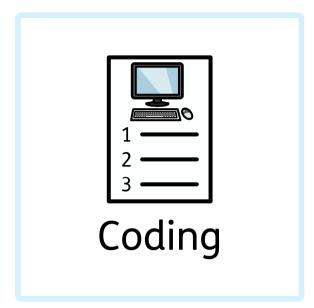





Back To School: Visual Timetable Page 10 of 15












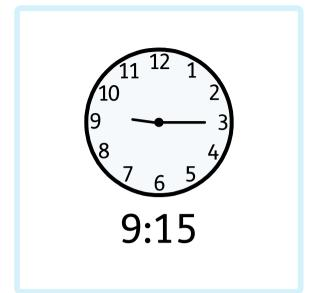









Back To School: Visual Timetable Page 11 of 15






















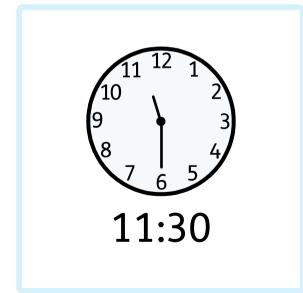
Back To School: Visual Timetable Page 12 of 15























Back To School: Visual Timetable Page 13 of 15



















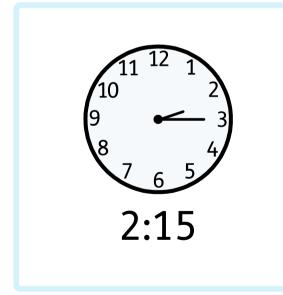



Back To School: Visual Timetable Page 14 of 15













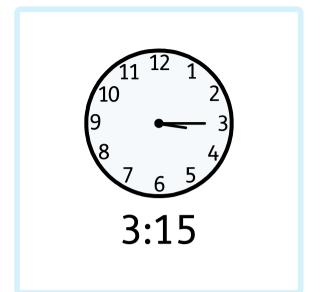









Back To School: Visual Timetable Page 15 of 15

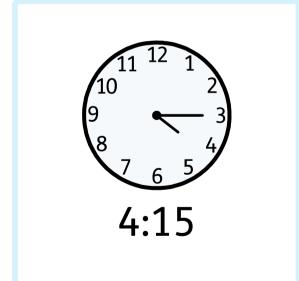
















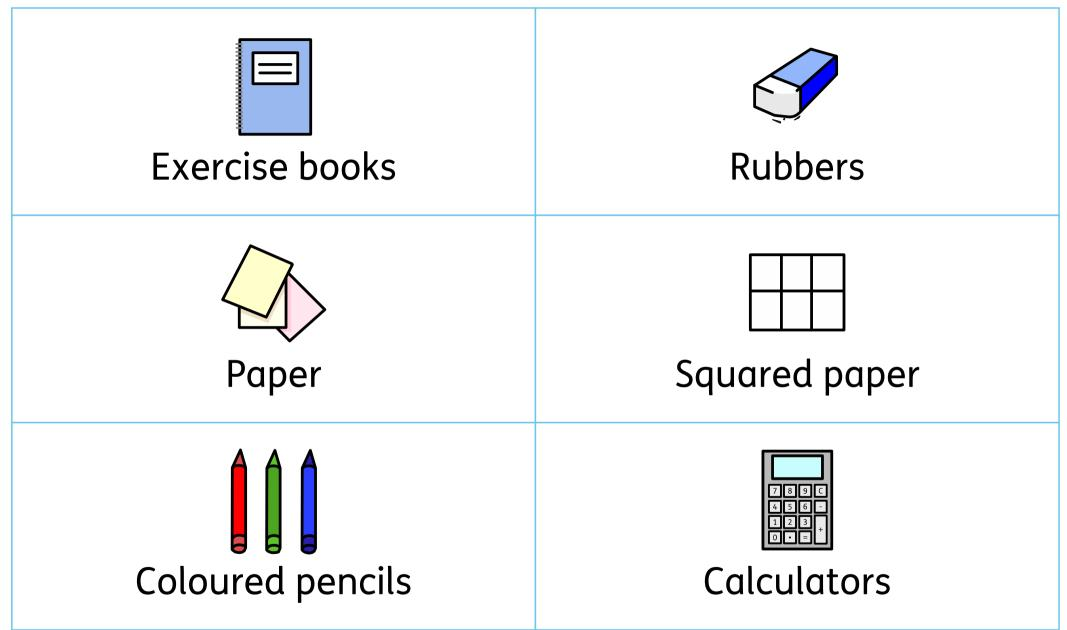
Back To School: Labels Page 1 of 5







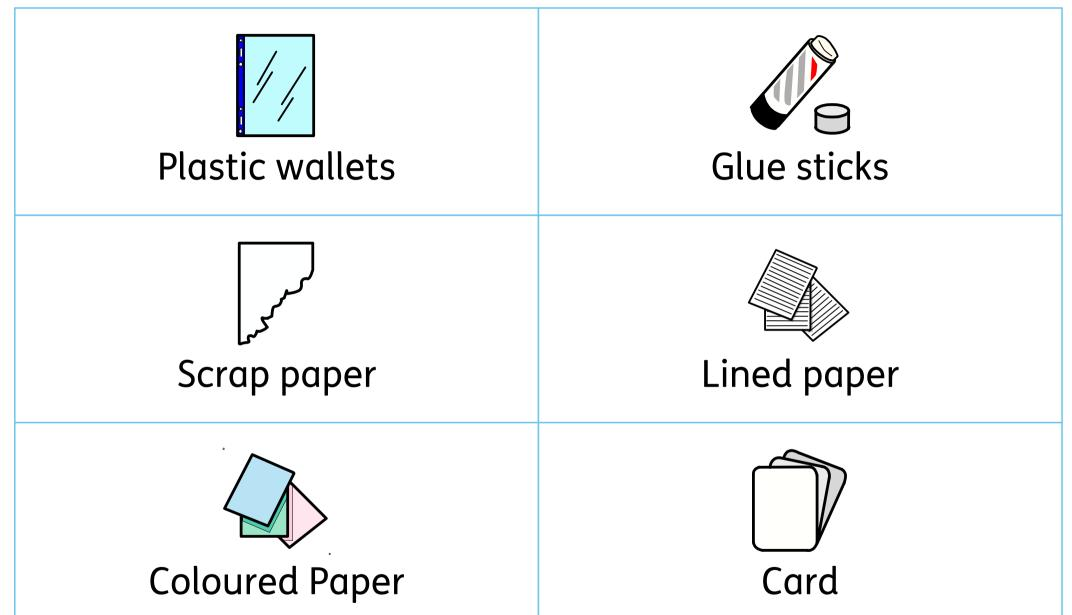
Back To School: Labels Page 2 of 5







Back To School: Labels Page 3 of 5







Back To School: Labels Page 4 of 5





Printer



Store cupboard



Line guides



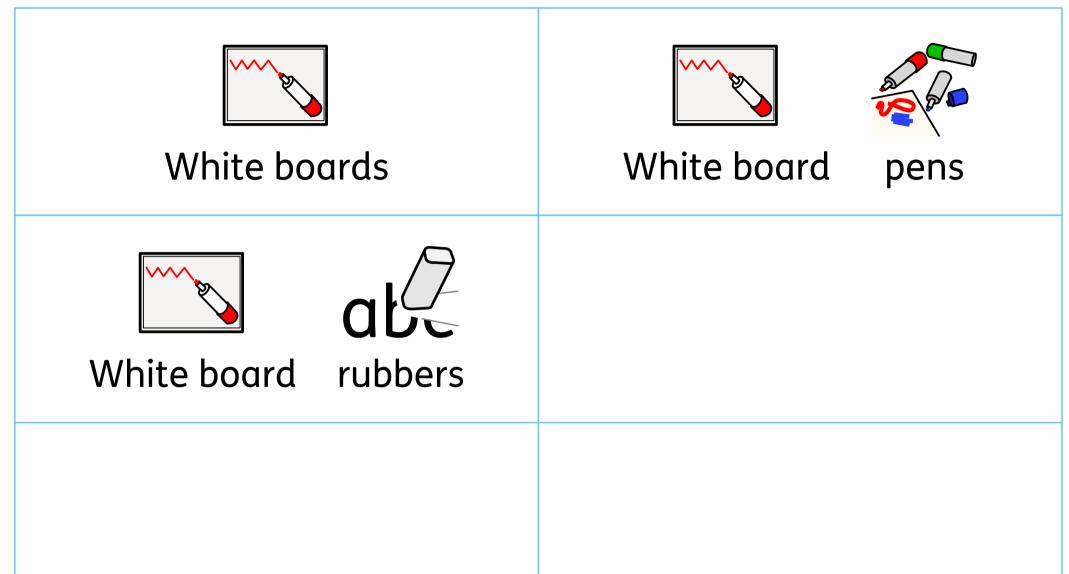


Lunch boxes





Back To School: Labels Page 5 of 5







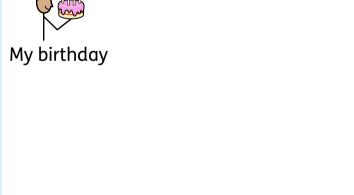













































am I


feeling?











Confused



Angry




Tired



Bored



embarrassed



OK



Scared



calm







Managing

emotions







Sometimes

feel sad.







Sometimes

feel angry.







OK feel It's to



different emotions.







I can

try

feel better. and



can





me



help

feel better



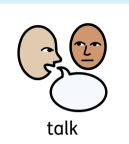
rest



squeeze




star jumps














































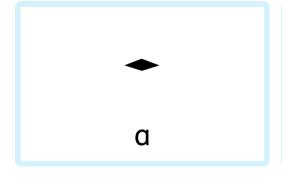



First Group

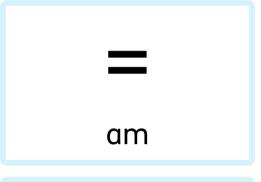
high frequency

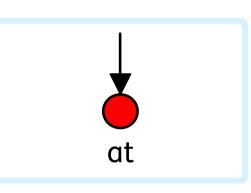
words






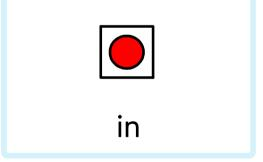




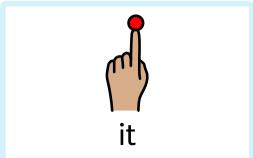


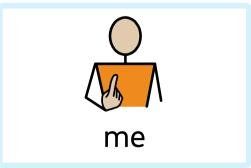





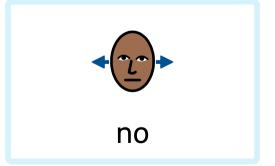




















First Group

high frequency

words

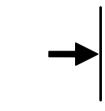




of



on

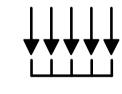


to





we



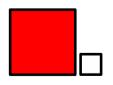
all



and



are



big



can



cat



dad










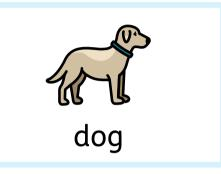
First Group

high frequency

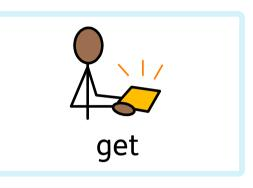
words



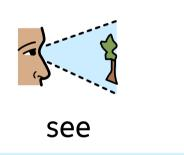





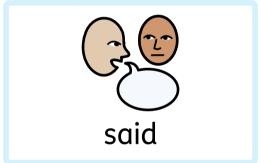


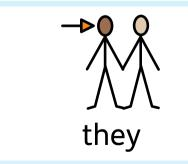


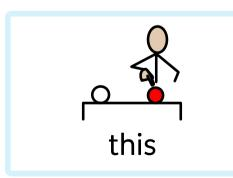


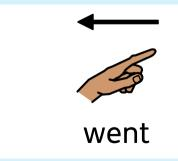






















Second Group

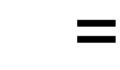
high frequency

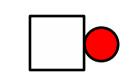
words











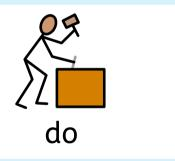
an

as

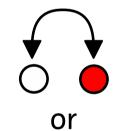
if

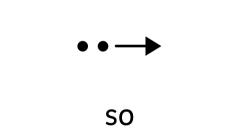
be


by

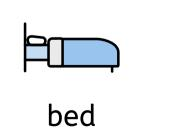

























Second Group

high frequency

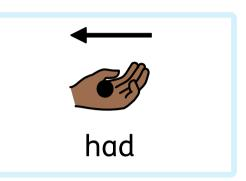
words

CK 70 CHOO











has




her



him



his




how



man



may



new









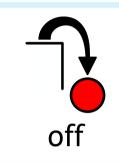
high frequency

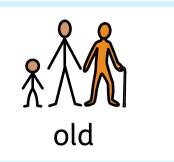
words

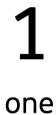
CHOO CHOO





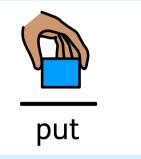




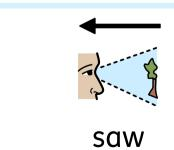


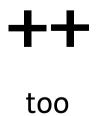






















high frequency


words







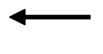








ball



been



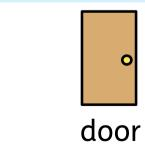


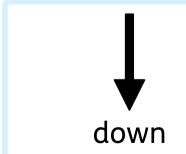


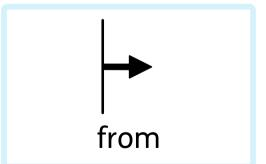
came



















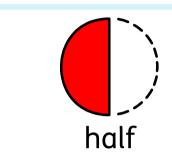
high frequency

words















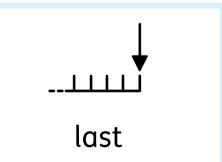
help























high frequency


words





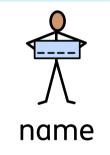







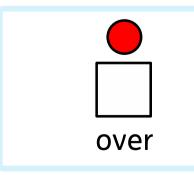


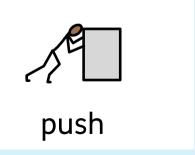


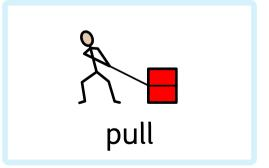
















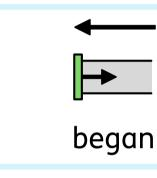


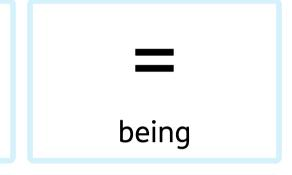













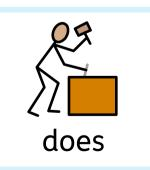




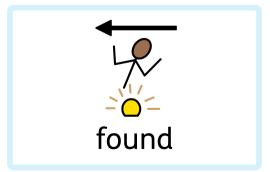





















frequency words





goes



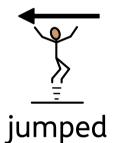
gone



heard



I'm





knew

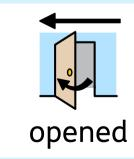


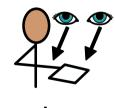
know



leave







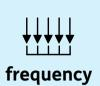
show



started








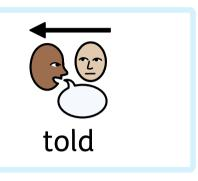


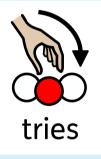








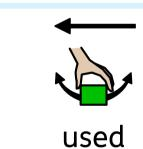







turn

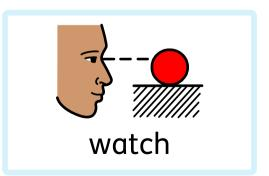

























write

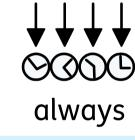


woke












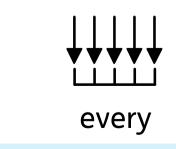
any

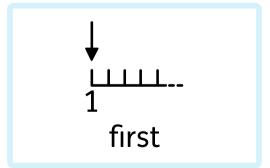


before











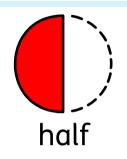






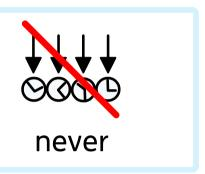






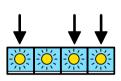






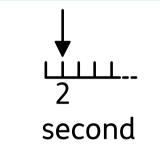


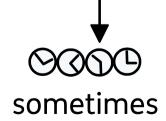
number

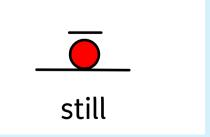


often

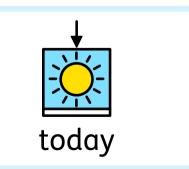
















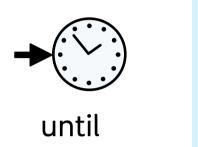


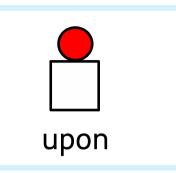


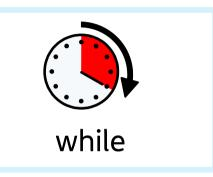


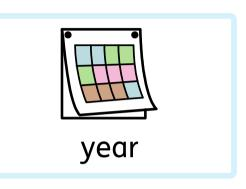




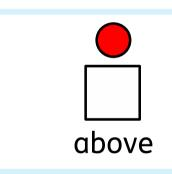


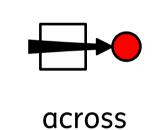




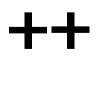






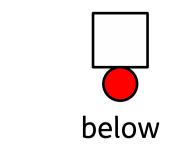


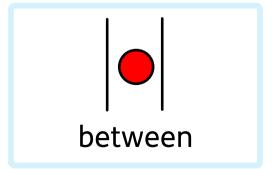




also







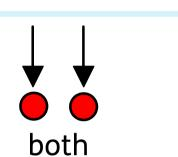







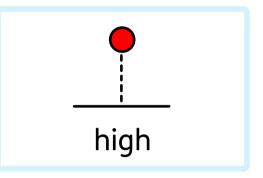




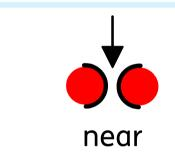


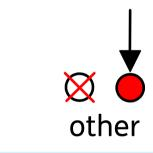


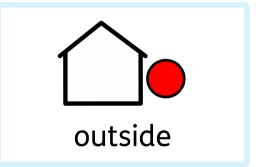








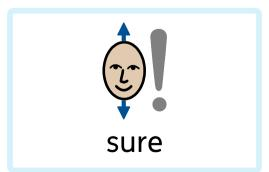




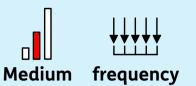






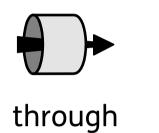




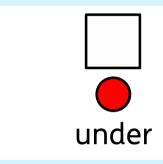
























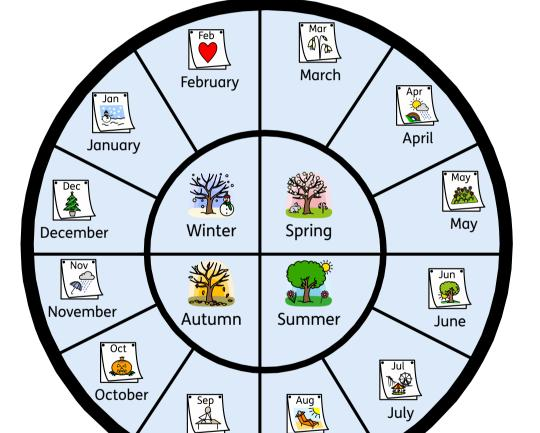




4



Four Seasons



August

September

12

Twelve



Widgit









Seasons and

Questions









How many months are in autumn?









2. What is the last month of autumn?











after What season comes autumn?









first month of autumn? What is the











What season comes

before

autumn?





What are the months of autumn?







7. How many seasons year? in a







How many months in a season?







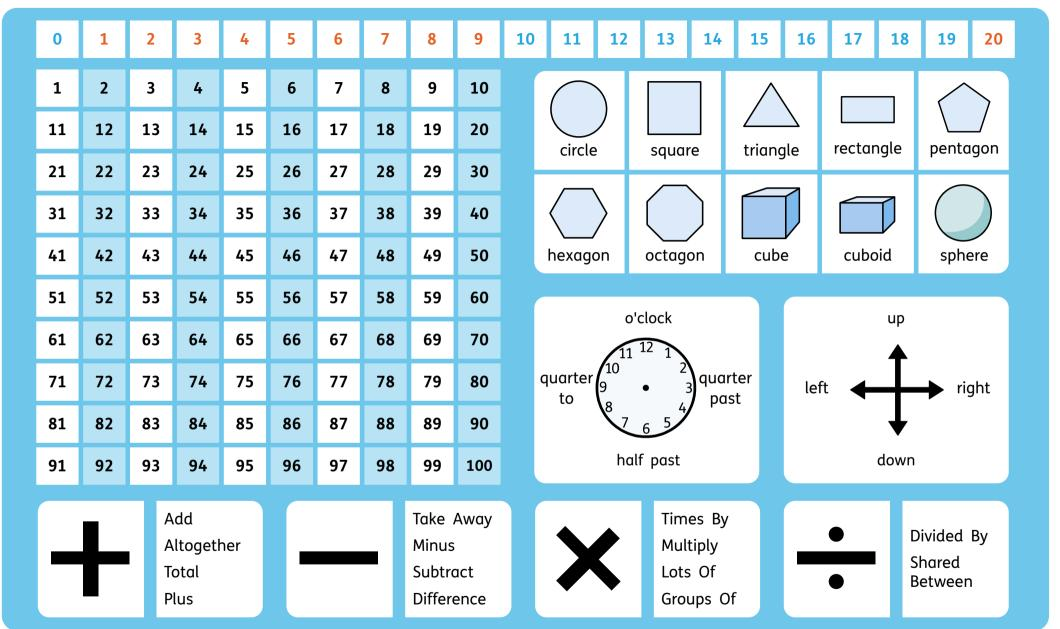
multiplied How much is 4 by







How many months in a Back To School: Maths Mat







Back To School: Maths Mat Page 2 of 2

	1	2	3	4	5	6
1 >	x 0 = 0	$2 \times 0 = 0$	$3 \times 0 = 0$	$4 \times 0 = 0$	$5 \times 0 = 0$	$6 \times 0 = 0$
	x 1 = 1	2 x 1 = 2	3 x 1 = 3	$4 \times 1 = 4$	5 x 1 = 5	$6 \times 1 = 6$
1 >	x 2 = 2	$2 \times 2 = 4$	$3 \times 2 = 6$	$4 \times 2 = 8$	$5 \times 2 = 10$	$6 \times 2 = 12$
1 >	x 3 = 3	$2 \times 3 = 6$	$3 \times 3 = 9$	$4 \times 3 = 12$	$5 \times 3 = 15$	$6 \times 3 = 18$
1 >	x 4 = 4	$2 \times 4 = 8$	$3 \times 4 = 12$	$4 \times 4 = 16$	$5 \times 4 = 20$	$6 \times 4 = 24$
1 >	x 5 = 5	2 x 5 = 10	$3 \times 5 = 15$	$4 \times 5 = 20$	$5 \times 5 = 25$	$6 \times 5 = 30$
1 >	x 6 = 6	2 x 6 = 12	$3 \times 6 = 18$	$4 \times 6 = 24$	$5 \times 6 = 30$	$6 \times 6 = 36$
1 >	x 7 = 7	$2 \times 7 = 14$	$3 \times 7 = 21$	$4 \times 7 = 28$	$5 \times 7 = 35$	$6 \times 7 = 42$
1 >	x 8 = 8	2 x 8 = 16	$3 \times 8 = 24$	$4 \times 8 = 32$	$5 \times 8 = 40$	$6 \times 8 = 48$
1 >	x 9 = 9	$2 \times 9 = 18$	$3 \times 9 = 27$	$4 \times 9 = 36$	$5 \times 9 = 45$	$6 \times 9 = 54$
	\times 10 = 10	$2 \times 10 = 20$	$3 \times 10 = 30$	$4 \times 10 = 40$	$5 \times 10 = 50$	$6 \times 10 = 60$
	x 11 = 11	$2 \times 11 = 22$	$3 \times 11 = 33$	$4 \times 11 = 44$	5 x 11 = 55	$6 \times 11 = 66$
1 >	x 12 = 12	2 x 12 = 24	$3 \times 12 = 36$	$4 \times 12 = 48$	$5 \times 12 = 60$	$6 \times 12 = 72$
	7	8	9	10	11	12
7 >	x 0 = 0	8 x 0 = 0	$9 \times 0 = 0$	10 x 0 = 0	11 x 0 = 0	12 x 0 = 0
	x 1 = 7	8 x 1 = 8	9 x 1 = 9	10 x 0 = 0	11 x 0 = 0 11 x 1 = 11	12 x 0 = 0
	x 2 = 14	8 x 2 = 16	9 x 2 = 18	$10 \times 2 = 20$	11 x 2 = 22	$12 \times 2 = 24$
7 >	x 3 = 21	8 x 3 = 24	$9 \times 3 = 27$	$10 \times 3 = 30$	11 x 3 = 33	12 x 3 = 36
7 >	x 4 = 28	8 x 4 = 32	$9 \times 4 = 36$	$10 \times 4 = 40$	$11 \times 4 = 44$	$12 \times 4 = 48$
7 >	x 5 = 35	8 x 5 = 40	$9 \times 5 = 45$	$10 \times 5 = 50$	$11 \times 5 = 55$	$12 \times 5 = 60$

 $9 \times 6 = 54$

 $9 \times 7 = 63$

 $9 \times 8 = 72$

 $9 \times 9 = 81$

 $9 \times 10 = 90$

 $9 \times 11 = 99$

 $9 \times 12 = 108$

 $10 \times 6 = 60$

 $10 \times 7 = 70$

 $10 \times 8 = 80$

 $10 \times 9 = 90$

 $10 \times 10 = 100$

 $10 \times 11 = 110$

 $10 \times 12 = 120$



 $7 \times 6 = 42$

 $7 \times 7 = 49$

 $7 \times 8 = 56$

 $7 \times 9 = 63$

 $7 \times 10 = 70$

 $7 \times 11 = 77$

 $7 \times 12 = 84$



 $12 \times 6 = 72$

 $12 \times 7 = 84$

 $12 \times 8 = 96$

 $12 \times 9 = 108$

 $12 \times 10 = 120$

12 x 11 = 132

 $12 \times 12 = 144$

 $11 \times 6 = 66$

 $11 \times 7 = 77$

 $11 \times 8 = 88$

 $11 \times 9 = 99$

 $11 \times 10 = 110$

 $11 \times 11 = 121$

 $11 \times 12 = 132$

 $8 \times 6 = 48$

 $8 \times 7 = 56$

 $8 \times 8 = 64$

 $8 \times 9 = 72$

 $8 \times 10 = 80$

 $8 \times 11 = 88$

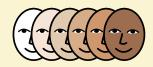
 $8 \times 12 = 96$



Design personalised symbol materials to print


This resource pack was created using InPrint 3.

With access to over 20,000 Widgit Symbols, 100s of editable templates and a range of powerful design features, InPrint 3 customers can edit and amend all ready made resources, customise symbols and content, as well as create their own visual supports.



Change Skin Tone

Change the skin tones of any symbol to make your materials more personal.



Change Symbol Colour

Tweak the colour of any Widgit Symbol to make your content more relevant.



Add Yor Own Pictures

Personalise your materials by adding images from your computer or the web.



Change Symbol Text

Edit the text beneath a symbol to make your content more specific or personal.



You have downloaded a PDF of the resources.

Would you like to edit these PDF Resources?

If you subscribe to InPrint 3 (IP3), and download the IP3 version of the resources, you can edit or tailor the content to meet your needs.



Not an InPrint 3 subscriber?
Find out more by visiting
www.widgit.com/inprint3